

Sectorwatch: Supply Chain Tech & Software

July 2021



Supply Chain Tech & Software

- 4 Sector Dashboard
- 5 Public Basket Overview
- 6 Public Basket Performance
- 8 Operational Metrics
- 11 Valuation Comparison
- 14 Recent Deals
- 15 Appendix



Overview

7MA provides Investment Banking & Advisory Services to the Business Services and Technology Industries globally.

We advise on M&A and private capital transactions and provide market assessments and benchmarking. As a close-knit team with a long history together and a laser focus on our target markets, we help our clients sell their companies, raise capital, grow through acquisitions, and evaluate new markets.

We publish our sectorwatch, a review of M&A and operational trends in the industries we focus.

DASHBOARD

- Summary metrics on the sector
- Commentary on market momentum by comparing the most recent 12-month performance against the last 3-year averages.

PUBLIC BASKET PERFORMANCE

• Summary valuation and operating metrics for a basket of comparable public companies.

VALUATION COMPARISON

• Graphical, detailed comparison of valuation multiples for the public basket.

RECENT DEALS

• The most recently announced deals in the sector



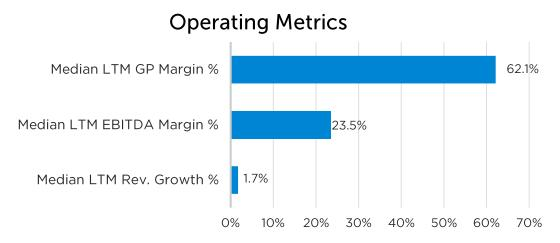
Dashboard

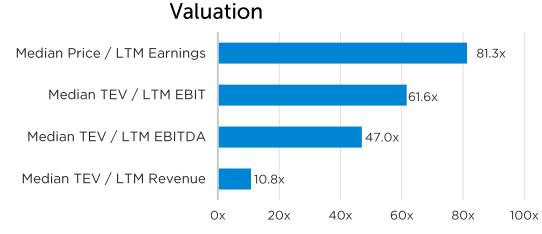
REVENUE GROWTH MOMENTUM

↓ -1.2%

1 - year revenue growth compared to revenue growth average for last 3 years - Current revenue growth rate is less than the average of the last 3 years, indicating that the market may be flattening or declining

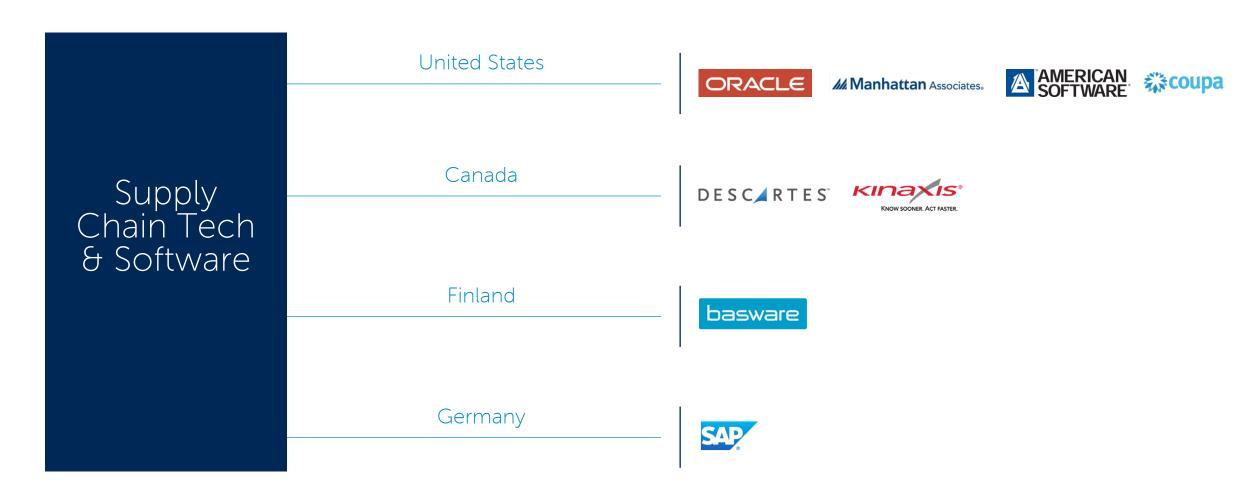








Public Basket Overview

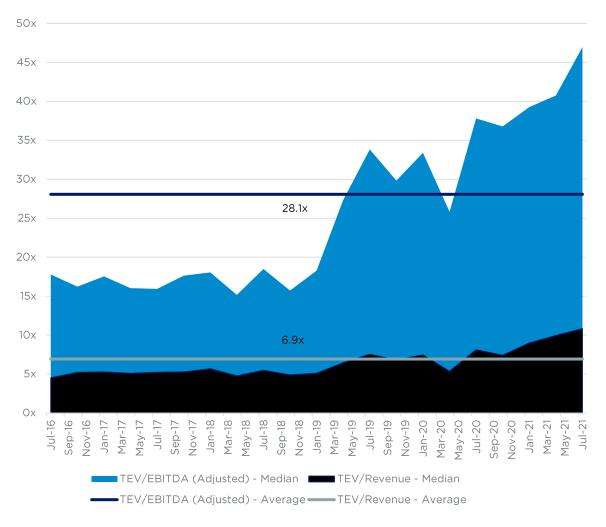




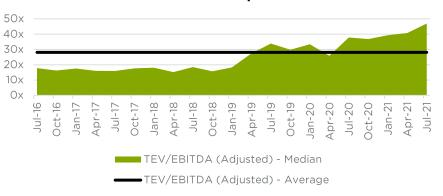
| Company | TEV \$m | LTM EBITDA \$m | LTM Rev \$m | Rev Growth YoY | GP % | EBITDA % | TEV / Rev X | TEV / EBITDA X | # FTEs | Rev / FTE \$k |
|-------------------------|---------|-------------------|----------------|----------------------|-------|----------|-------------|-------------------|---------|------------------|
| Oracle | 283,235 | 20,715 | 40,479 | 3.6% | 80.6% | 51.2% | 7.0x | 13.7x | 135,000 | 300 |
| SAP | 173,679 | 12,197 | 32,295 | -3.6% | 71.9% | 37.8% | 5.4x | 14.2x | 101,379 | 319 |
| Manhattan Associates | 9,318 | 160 | 589 | -5.5% | 54.3% | 27.1% | 15.8x | 58.4x | 3,500 | 168 |
| Coupa | 17,542 | 14 | 589 | 37.8% | 56.1% | 2.4% | 29.8x | 1,237.0x | 1,693 | 348 |
| Descartes Systems Group | 5,894 | 97 | 364 | 9.7% | 74.7% | 26.6% | 16.2x | 60.9x | 1,500 | 243 |
| Kinaxis | 3,358 | 47 | 229 | 15.4% | 67.4% | 20.4% | 14.7x | 71.9x | 662 | 346 |
| Basware | 686 | 31 | 181 | -0.1% | 56.9% | 17.2% | 3.8x | 22.1x | 1,323 | 137 |
| American Software | 590 | 17 | 111 | -3.5% | 54.7% | 14.9% | 5.3x | 35.5x | 437 | 255 |
| Average | 61,788 | 4,160 | 9,355 | 6.7% | 64.6% | 24.7% | 12.2x | 189.2x | 30,687 | 264 |
| Median | 7,606 | 72 | 477 | 1.7% | 62.1% | 23.5% | 10.8x | 47.0x | 1,597 | 277 |

share price as of 26Jul21

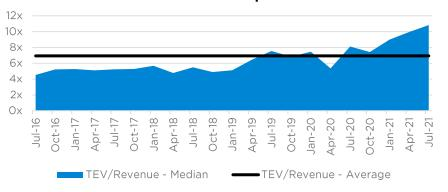




Public EBITDA Multiples over Time



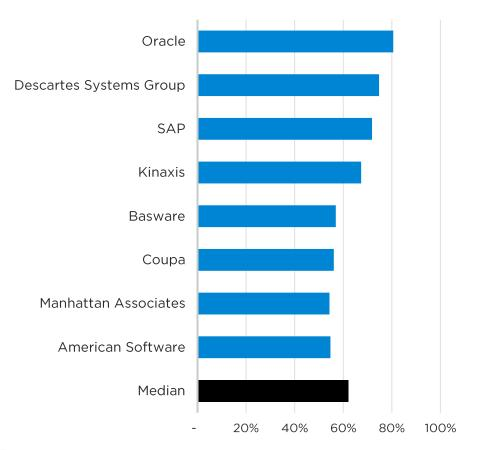
Public Revenue Multiples over Time



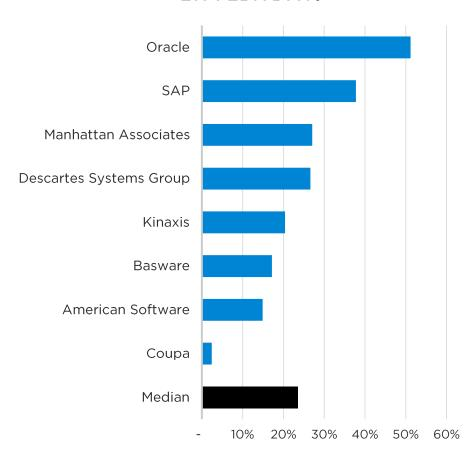


Operational Metrics

LTM Gross Profit Margin %



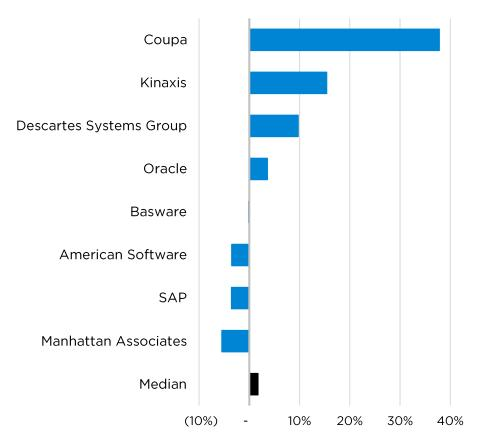
LTM EBITDA %



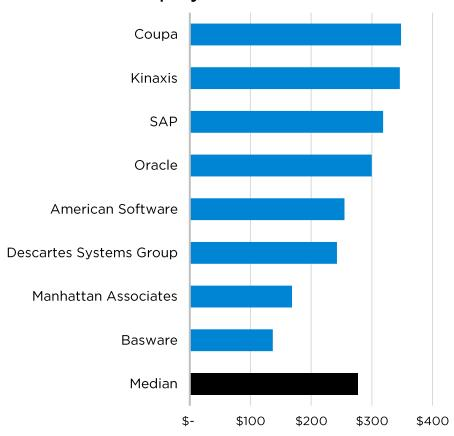


Operational Metrics

LTM Revenue Growth %



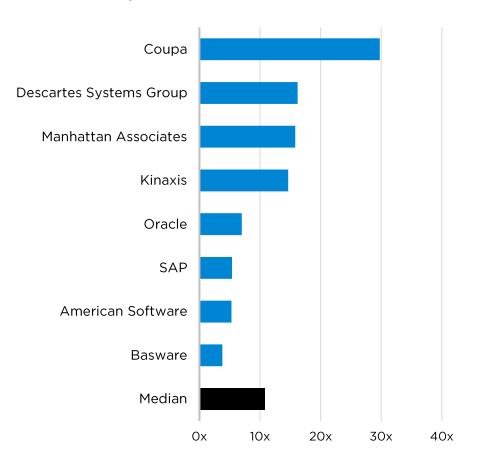
LTM Revenue per Full Time Employee x 000's



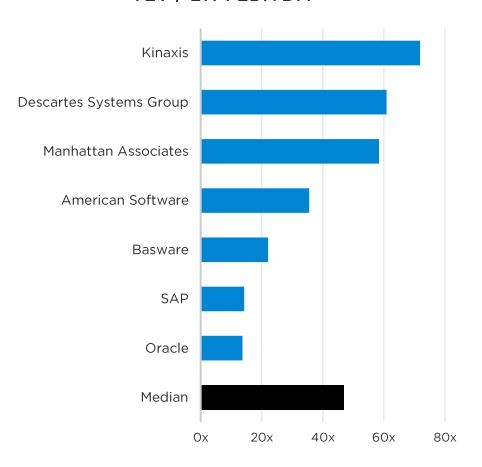


Valuation

TEV / LTM Revenue



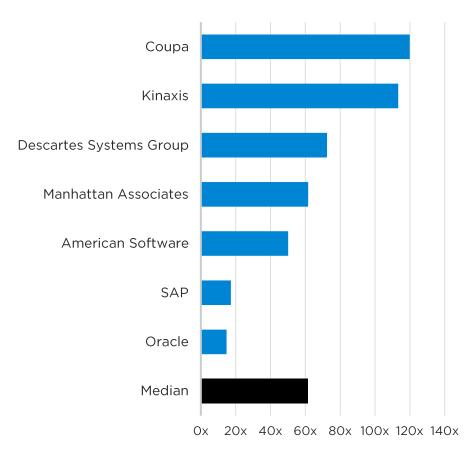
TEV / LTM EBITDA



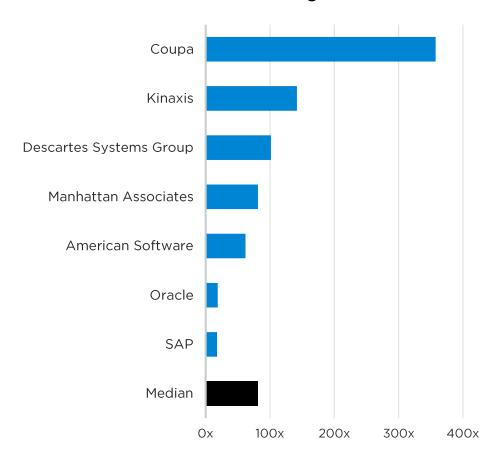


Valuation





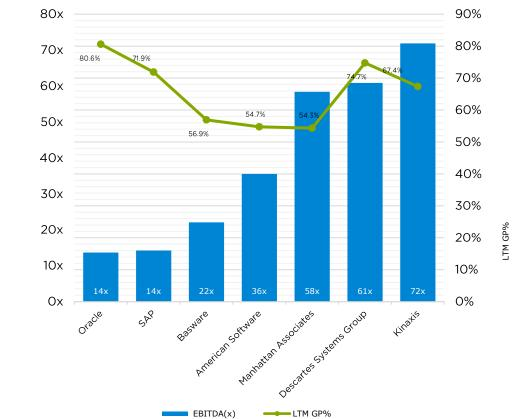
Price / LTM Earnings



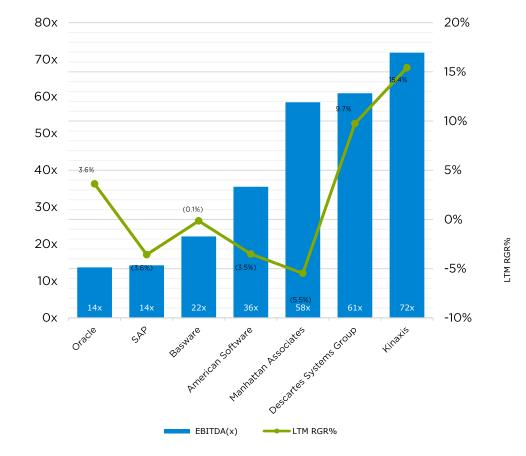


Valuation





Historical Valuation Multiples versus Revenue Growth Rate



EBITDA(x)



Recent Transactions

| 20-Jul-21SkyLab SolutionsVisionTrack-14-Jul-21Smart Trak TechnologiesCrown Capital Investments-13-Jul-21DollyFidelity International-13-Jul-21Ollie OrderNext Glass-13-Jul-21SphereWMSFOG Software Group-12-Jul-21blueworldAuctus Capital Partners-07-Jul-21Ingram MicroPlatinum Equity7200.030-Jun-21Active LogisticsElvaston Capital Management-30-Jun-21PraxioNSTech-29-Jun-21ShipHawkAutotech Ventures17.024-Jun-21ShipHeroRiverwood Capital50.421-Jun-21Boston DynamicsHyundai Motor880.015-Jun-21XelogElvaston Capital Management-10-Jun-21TNXHgCapital Trust-10-Jun-21TNXHgCapital Trust-10-Jun-21ZenotiTPG80.008-Jun-21ModumRoambee- | | | EBITDA |
|---|---|---|--------|
| 13-Jul-21DollyFidelity International-13-Jul-21Ollie OrderNext Glass-13-Jul-21SphereWMSFOG Software Group-12-Jul-21blueworldAuctus Capital Partners-07-Jul-21Ingram MicroPlatinum Equity7200.030-Jun-21Active LogisticsElvaston Capital Management-30-Jun-21PraxioNSTech-29-Jun-21ShipHawkAutotech Ventures17.024-Jun-21ShipHeroRiverwood Capital50.421-Jun-21Soston DynamicsHyundai Motor880.015-Jun-21XelogElvaston Capital Management-10-Jun-21TNXHgCapital Trust-10-Jun-21ZenotiTPG80.0 | - | - | - |
| 13-Jul-21Ollie OrderNext Glass-13-Jul-21SphereWMSFOG Software Group-12-Jul-21blueworldAuctus Capital Partners-07-Jul-21Ingram MicroPlatinum Equity7200.030-Jun-21Active LogisticsElvaston Capital Management-30-Jun-21PraxioNSTech-29-Jun-21ShipHawkAutotech Ventures17.024-Jun-21ShipHeroRiverwood Capital50.421-Jun-21Boston DynamicsHyundai Motor880.015-Jun-21XelogElvaston Capital Management-10-Jun-21TNXHgCapital Trust-10-Jun-21ZenotiTPG80.0 | - | - | - |
| 13-Jul-21SphereWMSFOG Software Group-12-Jul-21blueworldAuctus Capital Partners-07-Jul-21Ingram MicroPlatinum Equity7200.030-Jun-21Active LogisticsElvaston Capital Management-30-Jun-21PraxioNSTech-29-Jun-21ShipHawkAutotech Ventures17.024-Jun-21ShipHeroRiverwood Capital50.421-Jun-21Boston DynamicsHyundai Motor880.015-Jun-21XelogElvaston Capital Management-10-Jun-21TNXHgCapital Trust-10-Jun-21ZenotiTPG80.0 | - | - | - |
| 12-Jul-21blueworldAuctus Capital Partners-07-Jul-21Ingram MicroPlatinum Equity7200.030-Jun-21Active LogisticsElvaston Capital Management-30-Jun-21PraxioNSTech-29-Jun-21ShipHawkAutotech Ventures17.024-Jun-21ShipHeroRiverwood Capital50.421-Jun-21Boston DynamicsHyundai Motor880.015-Jun-21XelogElvaston Capital Management-10-Jun-21TNXHgCapital Trust-10-Jun-21ZenotiTPG80.0 | _ | - | - |
| 07-Jul-21Ingram MicroPlatinum Equity7200.030-Jun-21Active LogisticsElvaston Capital Management-30-Jun-21PraxioNSTech-29-Jun-21ShipHawkAutotech Ventures17.024-Jun-21ShipHeroRiverwood Capital50.421-Jun-21Boston DynamicsHyundai Motor880.015-Jun-21XelogElvaston Capital Management-10-Jun-21TNXHgCapital Trust-10-Jun-21ZenotiTPG80.0 | - | - | - |
| 30-Jun-21Active LogisticsElvaston Capital Management-30-Jun-21PraxioNSTech-29-Jun-21ShipHawkAutotech Ventures17.024-Jun-21ShipHeroRiverwood Capital50.421-Jun-21Boston DynamicsHyundai Motor880.015-Jun-21XelogElvaston Capital Management-10-Jun-21TNXHgCapital Trust-10-Jun-21ZenotiTPG80.0 | - | - | - |
| 30-Jun-21PraxioNSTech-29-Jun-21ShipHawkAutotech Ventures17.024-Jun-21ShipHeroRiverwood Capital50.421-Jun-21Boston DynamicsHyundai Motor880.015-Jun-21XelogElvaston Capital Management-10-Jun-21TNXHgCapital Trust-10-Jun-21ZenotiTPG80.0 | - | - | - |
| 29-Jun-21ShipHawkAutotech Ventures17.024-Jun-21ShipHeroRiverwood Capital50.421-Jun-21Boston DynamicsHyundai Motor880.015-Jun-21XelogElvaston Capital Management-10-Jun-21TNXHgCapital Trust-10-Jun-21ZenotiTPG80.0 | - | - | - |
| 24-Jun-21ShipHeroRiverwood Capital50.421-Jun-21Boston DynamicsHyundai Motor880.015-Jun-21XelogElvaston Capital Management-10-Jun-21TNXHgCapital Trust-10-Jun-21ZenotiTPG80.0 | - | - | - |
| 21-Jun-21Boston DynamicsHyundai Motor880.015-Jun-21XelogElvaston Capital Management-10-Jun-21TNXHgCapital Trust-10-Jun-21ZenotiTPG80.0 | - | - | - |
| 15-Jun-21XelogElvaston Capital Management-10-Jun-21TNXHgCapital Trust-10-Jun-21ZenotiTPG80.0 | - | - | - |
| 10-Jun-21 TNX HgCapital Trust - 10-Jun-21 Zenoti TPG 80.0 | - | - | - |
| 10-Jun-21 Zenoti TPG 80.0 | - | - | - |
| | - | - | - |
| 00 Jun 21 Medium | - | - | - |
| 08-Jun-21 Modum - Roambee - | - | - | - |
| 06-Jun-21 Trucker Tools Alpine Investors 65.0 | - | - | - |
| 02-Jun-21 Century Distribution Systems Sun Capital Partners - | - | - | = |
| 02-Jun-21 FreightWaves 8VC 16.1 | - | - | - |
| 01-Jun-21 Royal Alliances Vegvisir Capital - | - | - | - |
| 27-May-21 ClearMetal Project44 - | - | - | - |
| 02-Jun-21 FreightWaves 8VC 16.05 | - | - | - |
| 19-May-21 GPS Insight - Accel-KKR - | - | - | - |
| 17-May-21 Achieve IT Solutions VistaVu Solutions - | - | - | = |
| 13-May-21 Happy Returns PayPal Holdings - | - | - | - |
| 10-May-21 Portrix Logistics Software Descartes Systems Group 26.5 | - | - | - |
| 10-May-21 Quifers Sitics - | - | - | - |
| 04-May-21 Chorus Logistics W Energy Software - | - | - | - |
| 04-May-21 NextShift Robotics JASCI - | - | - | - |





Oracle

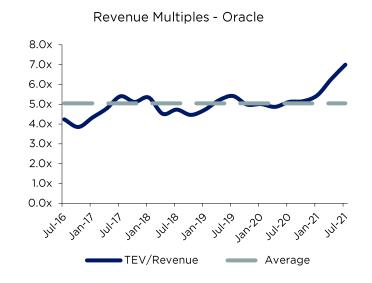
Oracle

Oracle provides database technology and enterprise resource planning, or ERP, software to enterprises around the world.

Founded in 1977, Oracle pioneered the first commercial SQL-based relational database management system. Today, Oracle has 430,000 customers in 175 countries, supported by its base of 136,000 employees.

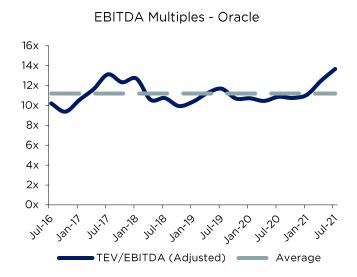


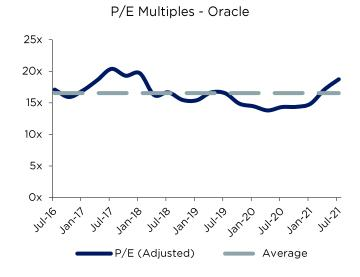
Oracle



Date

06-Apr-21





| Company Name | Date | Deat Symopsis |
|--------------|-----------|--|
| GloriaFood | 25-Jun-21 | The company was acquired by Oracle (NYS: ORCL) for an undisclosed amount on June 25, 2021. The acquisition will allow the acquirer to expand the ecosystem of HoReCa MICROS Simphony Cloud POS orders with a global ordering and marketing system to enable restaurants of all sizes to go digital and serve customers directly via the web, mobile, and applications. |
| | | |

Deal Synonsis

The company was acquired by Oracle (NYS: ORCL) for an undisclosed amount on April 6, 2021. The acquisition enable Oracle a more

seamless and unified experience for NetSuite customers. The FarApp team will join the Oracle NetSuite Global Business Unit organization.



Company Name

FarApp

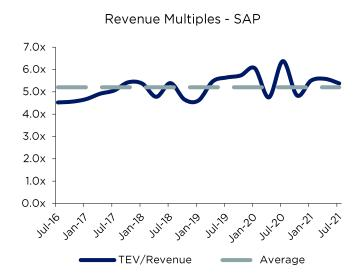
SAP

SAP

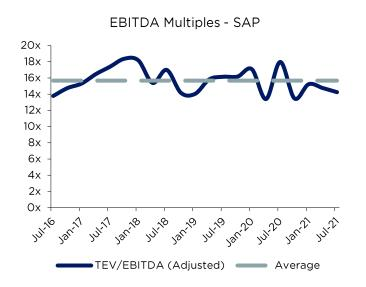
SAP is a global software vendor providing solutions for enterprise resource planning, database management, business intelligence, and vertical-specific software.

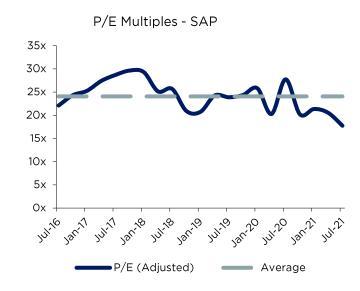
Its flagship software products run on SAP's HANA database technology. In fiscal 2019, the company generated roughly 44% of revenue from Europe, the Middle East, and Africa, 41% from the Americas, and 15% from Asia.





Date





| Company Name | Date |
|--------------|-----------|
| SAP Fioneer | 13-Apr-21 |
| Crosschq | 09-Mar-21 |

Company Name

Deal Synopsis

Dediq, Hasso Plattner Foundation and SAP have entered into an agreement to form a joint venture as of April 13, 2021. As result of this transaction, SAP will hold a 20% stake in the company.

The company raised \$13.00 million of Series A venture funding in a deal led by Tiger Global Management on March 9, 2021, putting the company's pre-money valuation at \$50 million. Intersect Capital, Slack Fund, SAP, Rocketship, Bessemer Venture Partners, GGV Capital, Klay Thompson, Aaron Gordon, Isaiah Thomas, Khris Middleton, Nolan Arenado, and DK Metcalf also participated in the round. The funds will be used to enhance the company's data analytics that enables companies to track and measure the quality of hire and also use the financing to grow its ML/AI, Go-To-Market and Development teams, expand partnerships and continue its focus on driving diversity in hiring practices

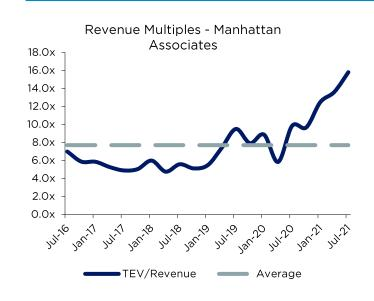
Manhattan Associates

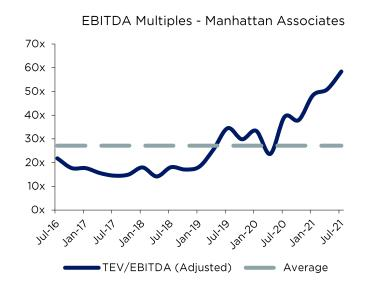
Manhattan Associates provides software that helps users manage their supply chains, inventory, and omnichannel operations.

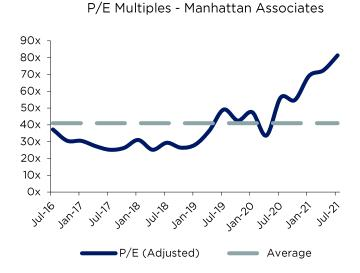
Customers are generally retailers, wholesalers, manufacturers, and logistics providers. The company was founded in 1990 and serves more than 1 200 customers around the world



Manhattan Associates







| Company Name | Date | Deal Synopsis |
|--------------|------|---------------|

Global Bay Mobile Technologies

11-Aug-14

The company was acquired by Manhattan Associates (NASDAQ: MANH) for \$2.8 million on August 11, 2014.

Evant

31-Aug-05

The company was acquired by Manhattan Associates (NAS: MANH) for \$48.35 million on August 31, 2005.



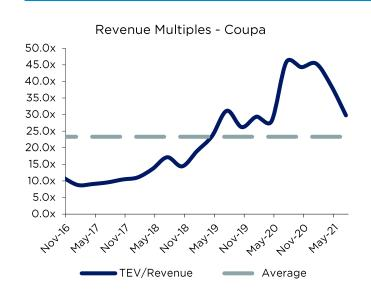
Coupa

Coupa Software is a cloud-based, business spending management platform that provides companies with more control and visibility into how they spend money.

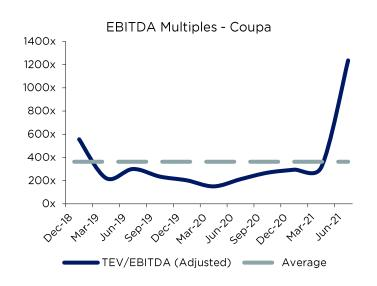
Since it was founded in 2006, Coupa has connected buyers with suppliers and helped buyers save money by improving procurement, expense management, and invoice processing. The company is headquartered in San Mateo, California, and went public in October 2016.

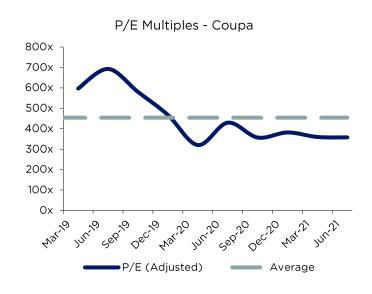


Coupa



Date





| Oompany Hame | Date | |
|--------------|-----------|--|
| Coupa K.K. | 09-Apr-21 | Coupa (NAS: COUP) and Japan Cloud have entered into an agreement to form a joint venture as of April 9, 2021. The joint venture will enable Coupa to scale to support the growing number of Japanese companies looking to gain greater efficiency and agility through business spend management. |

Deal Synopsis

24-Feb-21 The company was acquired for an estimated \$48.5 million on February 24, 2021.



Company Name

Pana

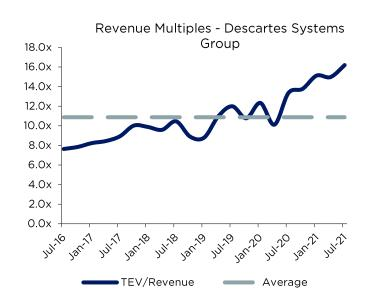
Descartes Systems Group

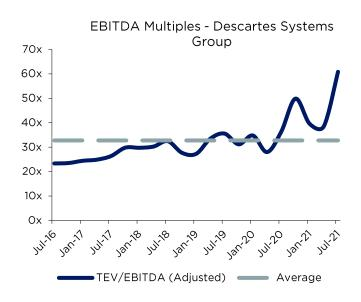
The Descartes Systems Group provides a software solution that allows users in the shipping industry to communicate with one another.

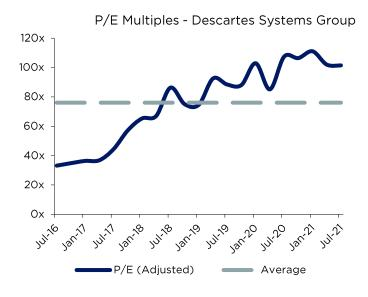
The core product is the Global Logistics Network, which is best understood as transaction driven. Descartes charges clients to send/receive messages, data, and documents on the GLN (the transactions). Customers typically contract for a monthly minimum over a multiyear period. The GLN platform allows for Descartes to upsell additional software modules as well, typically provided via a software-as-a-service model



Descartes Systems Group







| Company Name | Date | Deal Synopsis |
|--------------|------|---------------|
|--------------|------|---------------|

GreenMile 08-Jul-21

The company was acquired by Descartes Systems Group (TSE: DSG) for \$40 million on July 8, 2021. The company will receive a contingent consideration of \$10 million upon achieving certain revenue-based targets over the first two years post-acquisition. The acquisition extends Descartes Group's operational footprint and presence in Latin America and strengthens their final-mile distribution capabilities.

Portrix Logistics Software 10-May-21

The company was acquired by Descartes Systems Group (TSE: DSG) for EUR 22 million on May 10, 2021. The acquisition will strengthen Descartes's rate management capabilities on the global logistics network.



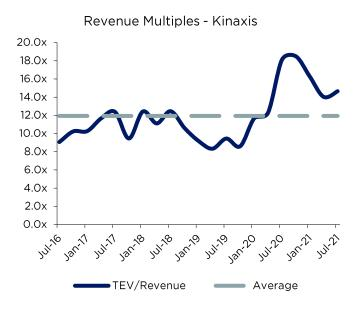
Kinaxis

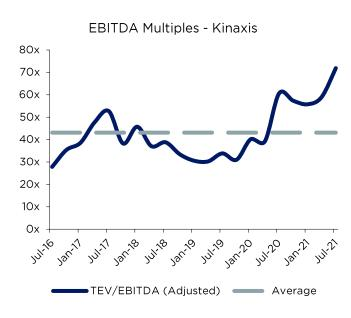
Kinaxis Inc is a Canada-based provider of software solutions for sales and operations planning (S&OP) and supply chain management.

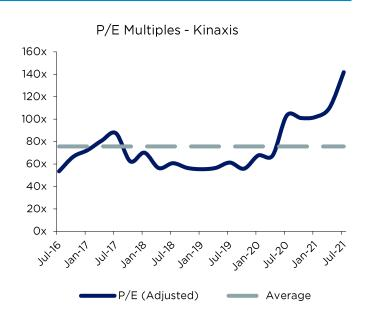
The firm's flagship RapidResponse product is offered on the cloud. Its capabilities include consequence evaluation and alerting, responsibility-based collaboration, high-speed analytics, and scenario simulation. Kinaxis's S&OP solution capabilities include supply and demand planning, capacity and inventory planning, and inventory management. The firm has operations in North America, Europe, and Asia-Pacific regions.



Kinaxis







| Company Name Date | Deal Synopsis |
|-------------------|---------------|
|-------------------|---------------|

Rubikloud

02-Jul-20

The company was acquired by Kinaxis (TSE: KXS) for \$60.39 million on July 2, 2020.

Prana Consulting

31-Jan-20

The company was acquired by Kinaxis (TSE: KXS) for \$4.006 million on January 31, 2020. the company will receive a contingent payout of \$80,000 upon attainment of specific revenue and team retention metrics in the year following the acquisition. The acquisition immediately adds many highly-skilled practitioners who have deep experience in RapidResponse®, and creates a hub from which Kinaxis can offer expanded services to its customers.

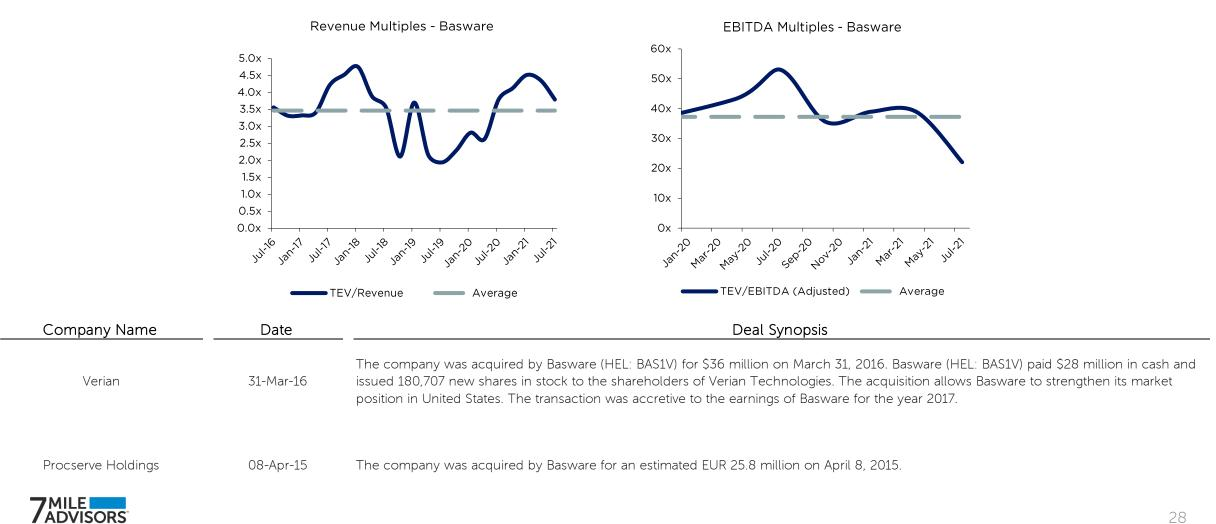


Basware

Basware Oyj is engaged in the provision of cloudbased-solutions to organizations of all sizes.

It is involved in the following business areas: Network services, Purchase to Pay, and e-invoicing Services. It provides networked purchase-to-pay solutions and e-invoicing and financing solutions to all enterprises. It offers e-invoicing services and software; accounts payable automation solutions; receiving and sending e-invoices; e-procurement, business consulting, scan and capture, and travel and expense management solutions. The firm also provides InvoiceReady, a purchase-to-pay solution; Basware Discount, a Web-based supply chain financing solution; and accounts receivable financing for suppliers. It primarily serves business process outsourcing providers and financial institutions.





American Software

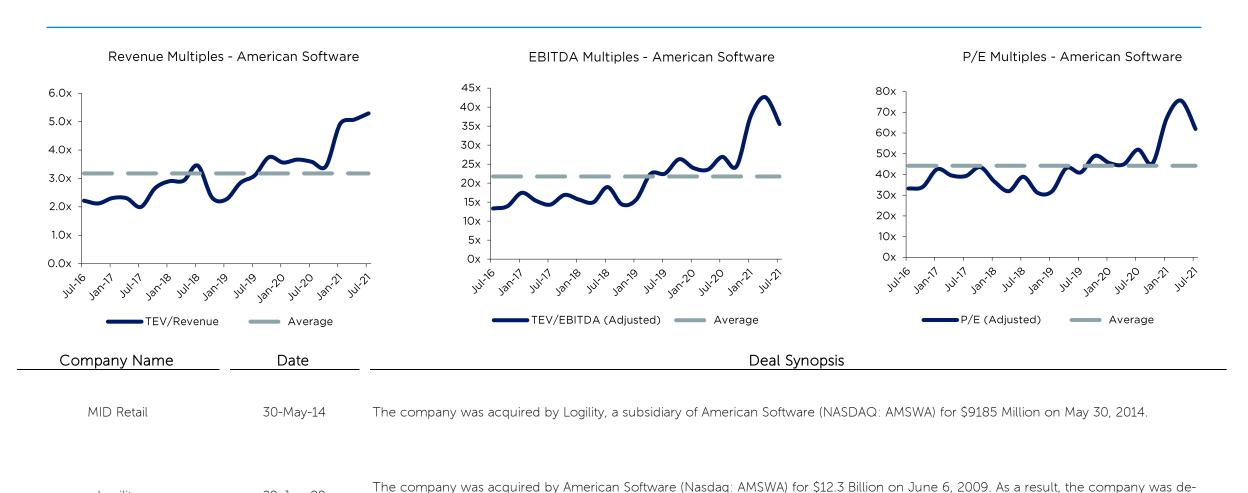
American Software Inc develops enterprise management and supply chain-related software and services.

Its software and services bring business value to companies by supporting their operations over cloud-based Internet-architected solutions. The company's operating segment inlcude Supply Chain Management (SCM); Information Technology Consulting (IT Consulting) and Other. It generates maximum revenue from the Supply Chain Management segment. SCM segment provides collaborative supply chain solutions to streamline and optimize the production, distribution, and management of products between trading partners. Its solutions consist of global sourcing, workflow management, customer service applications, and ERP solutions.



29-Jun-09

American Software



listed from the NASDAQ Global stock exchange.



Logility

Contact Info

7MA provides Investment Banking & Advisory Services to the Business Services and Technology Industries globally. We advise on M&A and private capital transactions and provide market assessments and benchmarking.

As a close-knit team with a long history together and a laser focus on our target markets, we help our clients sell their companies, raise capital, grow through acquisitions, and evaluate new markets. Securities offered through 7M Securities LLC.



| Tripp Davis, Partner704.899.5762tripp@7mileadvisors.comAndy Johnston, Partner704.899.5961andy@7mileadvisors.com | |
|---|---|
| Andy Johnston Partner 704 800 5061 andy@7mileadvisors.com | |
| And Johnston, Farther 704.099.3901 and @/finicadvisors.com | |
| Simon Baitler, Executive Managing Director 310.829.1635 simon.baitler@7mileadvisors.com | |
| John Cooper, Managing Director 704.973.3996 john@7mileadvisors.com | |
| Mark Landry, Managing Director 561.972.0609 mark@7mileadvisors.com | |
| Horacio Yenaropulos, Managing Director (+) 54.261.4617300 horacio@7mileadvisors.com | |
| Tim Frye, Senior Director 704.973.3994 tim@7mileadvisors.com | |
| Kristina Sergueeva, Director 704.899.5149 kristina@7mileadvisors.com | |
| Ben Garber, Vice President412.626.7898ben.garber@7mileadvisors.com | |
| Garth Martin, Vice President 704.973.3997 garth.martin@7mileadvisors.com | |
| Nicholas Prendergast, Vice President 704.973.3995 nicholas@7mileadvisors.com | |
| Sydney Scadden, Vice President 704.973.3998 sydney@7mileadvisors.com | |
| Ariail Barker, Director, Sales & Marketing 704.981.2908 ariail@7mileadvisors.com | |
| Ben Bruggeworth, VP, Business Development 704.365.8859 ben.bruggeworth@7mileadvisors.com | |
| Steve Sypek, VP, Business Development704.414.8736Steve.sypek@7mileadvisors.com | |
| Emily Halstenberg, Marketing & Sales Manager 704.409.9912 emily@7mileadvisors.com | |
| Alexis Papa, Marketing & Sales Coordinator 704.414.8732 lexi.papa@7mileadvisors.com | |
| Steve Buffington, Senior Associate 704.960.1828 steve@7mileadvisors.com | |
| Ilia Ulianchuk, Senior Associate 704.414.8743 ilia@7mileadvisors.com | |
| Nic Anderle, Analyst 704.826.7492 nic.anderle@7mileadvisors.com | |
| Adam Alderfer, Analyst 704.644.1917 adam@7mileadvisors.com | |
| Tanner Lange, Analyst704.672.0611tanner.lange@7mileadvisors/com | |
| Trent McCauley, Analyst 704.644.1916 trent.mccauley@7mileadvisors.com | |
| Kevin Postigo, Analyst704.912.4903Kevin.postigo@7mileadvisors.com | |
| Robin Siegel, Analyst 704.285.8173 robin@7mileadvisors.com | |
| Conor Smith, Analyst 704.855.2134 conor.smith@7mileadvisors.com | |
| | m |