

Sectorwatch: Advanced Analytics

September 2021



Advanced Analytics

- 4 Sector Dashboard
- 5 Public Basket Overview
- 6 Public Basket Performance
- 8 Operational Metrics
- 11 Valuation Comparison
- 14 Recent Deals
- 15 Appendix



Overview

7MA provides Investment Banking & Advisory Services to the Business Services and Technology Industries globally.

We advise on M&A and private capital transactions and provide market assessments and benchmarking. As a close-knit team with a long history together and a laser focus on our target markets, we help our clients sell their companies, raise capital, grow through acquisitions, and evaluate new markets.

We publish our sectorwatch, a review of M&A and operational trends in the industries we focus.

DASHBOARD

- Summary metrics on the sector
- Commentary on market momentum by comparing the most recent 12-month performance against the last 3-year averages.

PUBLIC BASKET PERFORMANCE

• Summary valuation and operating metrics for a basket of comparable public companies.

VALUATION COMPARISON

• Graphical, detailed comparison of valuation multiples for the public basket.

RECENT DEALS

• The most recently announced deals in the sector

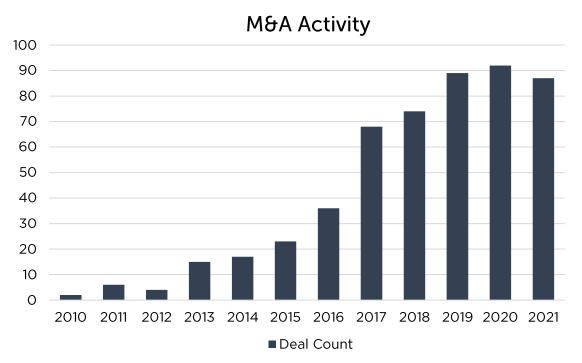


Dashboard

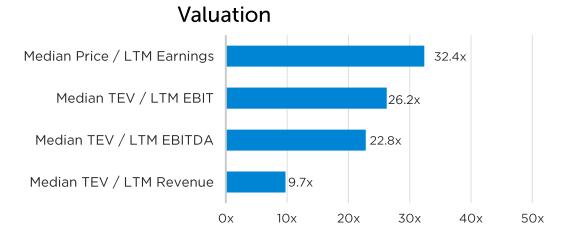
REVENUE GROWTH MOMENTUM

-3.8%

1 - year revenue growth compared to revenue growth average for last 3 years - Current revenue growth rate is less than the average of the last 3 years, indicating that the market may be flattening or declining

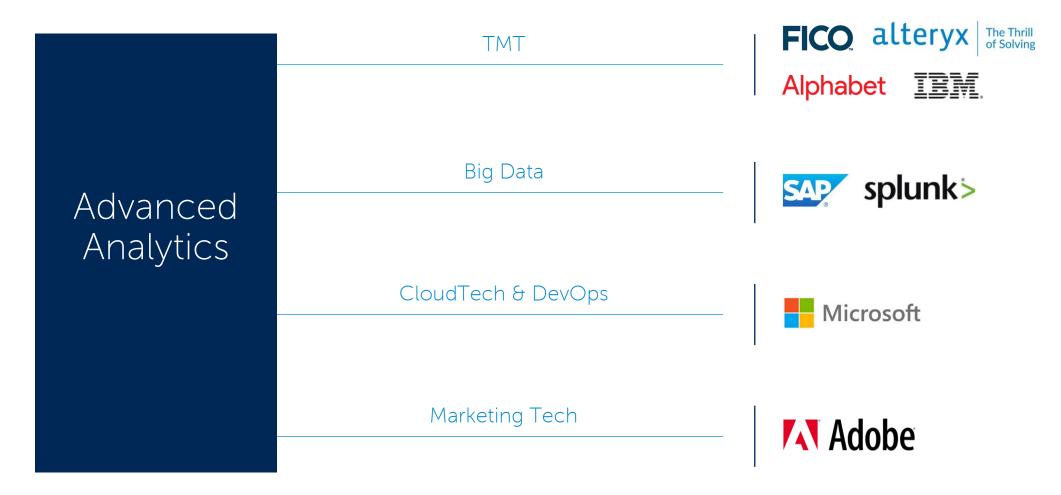


Median LTM GP Margin % Median LTM EBITDA Margin % Median LTM Rev. Growth % 12.2% 0% 10% 20% 30% 40% 50% 60% 70%





Public Basket Overview

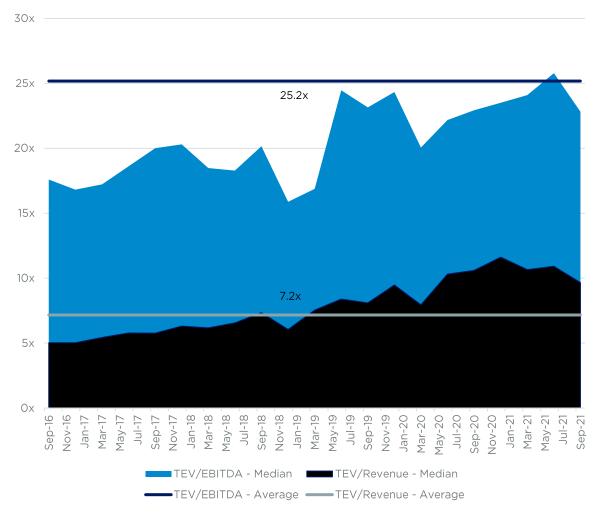




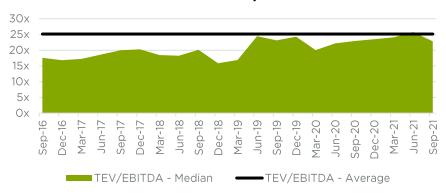
| Company | TEV \$m | LTM EBITDA \$m | LTM Rev \$m | Rev Growth YoY | GP % | EBITDA % | TEV / Rev X | TEV / EBITDA X | # FTEs | Rev / FTE \$k |
|---------------------------------|-----------|-------------------|----------------|----------------------|-------|----------|-------------|-------------------|---------|------------------|
| | | | | | | | | | | |
| Alteryx | 5,239 | -3 | 529 | 13.8% | 91.5% | -0.5% | 9.9x | #N/A | 1,596 | 331 |
| Fair Isaac | 12,779 | 511 | 1,356 | 10.7% | 73.9% | 37.6% | 9.4x | 25.0x | 3,841 | 353 |
| Splunk | 25,188 | -947 | 2,411 | 2.9% | 73.4% | -39.3% | 10.4x | NA | 7,573 | 318 |
| SAP | 177,985 | 9,302 | 32,295 | -3.6% | 71.9% | 28.8% | 5.5x | 19.1x | 103,876 | 311 |
| International Business Machines | 175,199 | 13,454 | 74,404 | -1.4% | 48.6% | 18.1% | 2.4x | 13.0x | 375,300 | 198 |
| Adobe Systems | 295,180 | 5,735 | 14,389 | 19.5% | 87.9% | 39.9% | 19.5x | 46.8x | 22,516 | 639 |
| Alphabet | 1,791,249 | 86,890 | 220,265 | 32.7% | 55.7% | 39.4% | 8.1x | 20.6x | 144,056 | 1,529 |
| Microsoft | 2,187,024 | 82,217 | 168,088 | 17.5% | 68.9% | 48.9% | 13.0x | 26.6x | 181,000 | 929 |
| | | | | | | | | | | |
| Average | 583,730 | 24,645 | 64,217 | 11.5% | 71.5% | 21.6% | 9.8x | 25.2x | 104,970 | 576 |
| Median | 176,592 | 7,518 | 23,342 | 12.2% | 72.6% | 33.2% | 9.7x | 22.8x | 63,196 | 342 |

share price as of 27Sep21

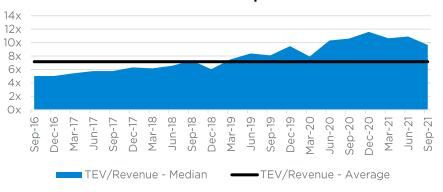




Public EBITDA Multiples over Time



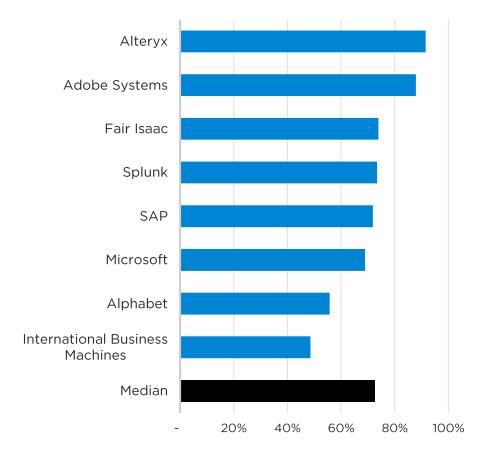
Public Revenue Multiples over Time



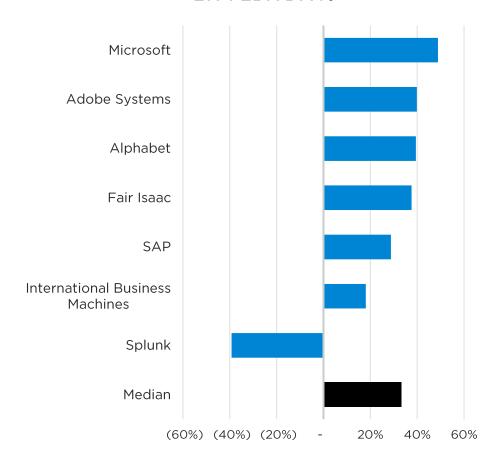


Operational Metrics





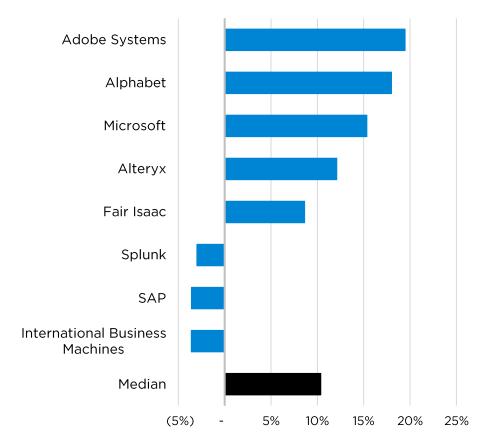
LTM EBITDA %



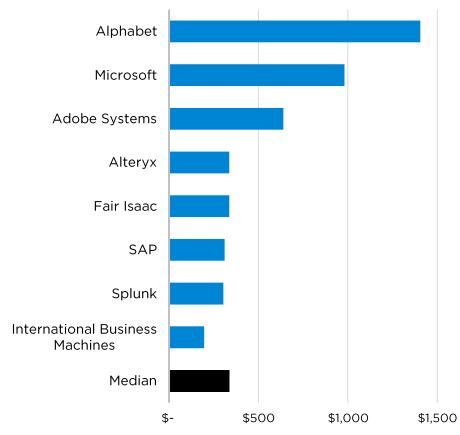


Operational Metrics

LTM Revenue Growth %



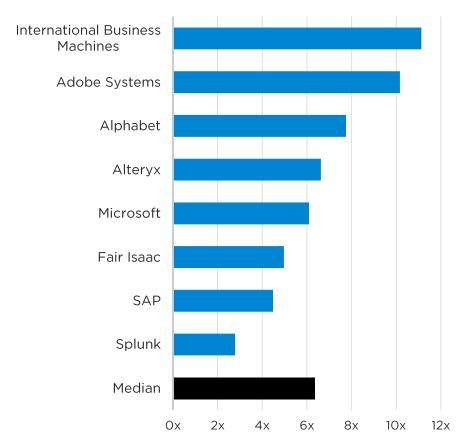
LTM Revenue per Full Time Employee x 000's



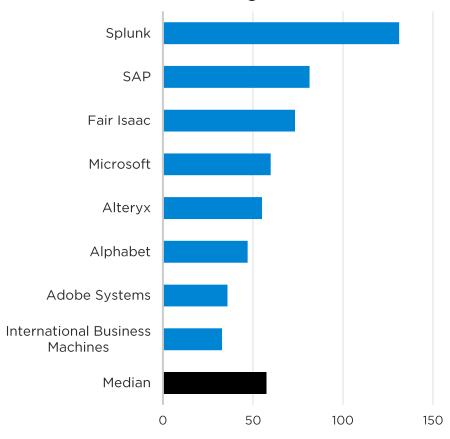


Operational Metrics

Accounts Receivable Turnover



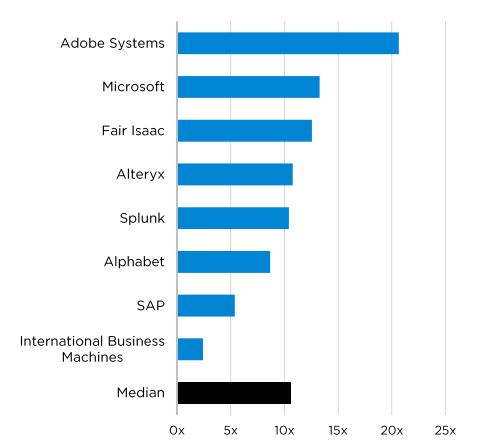
Average Days Sales Outstanding



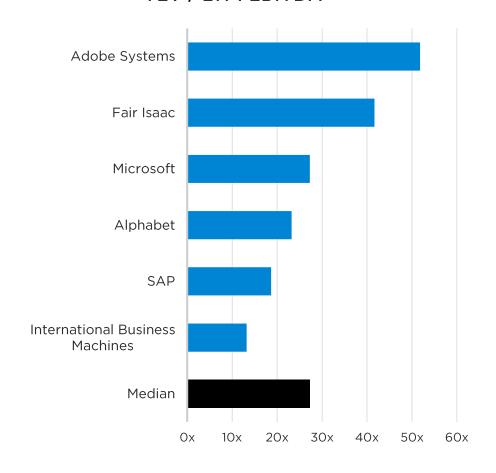


Valuation

TEV / LTM Revenue

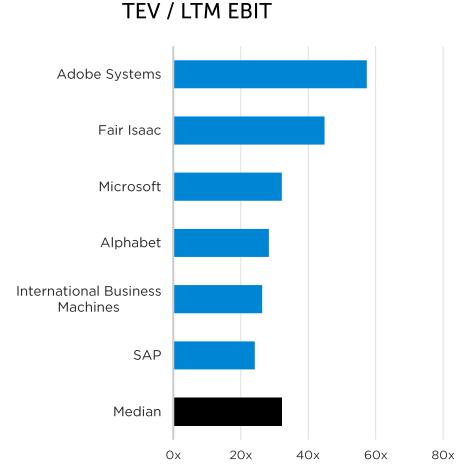


TEV / LTM EBITDA

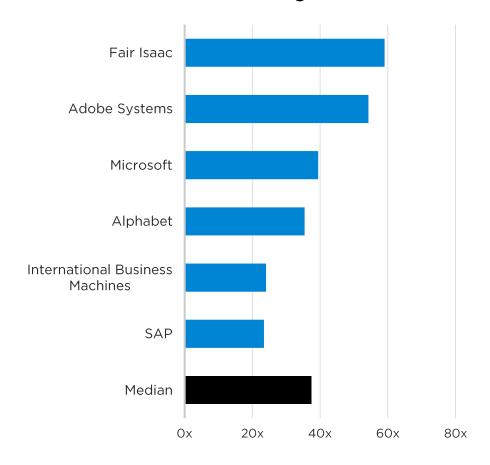




Valuation

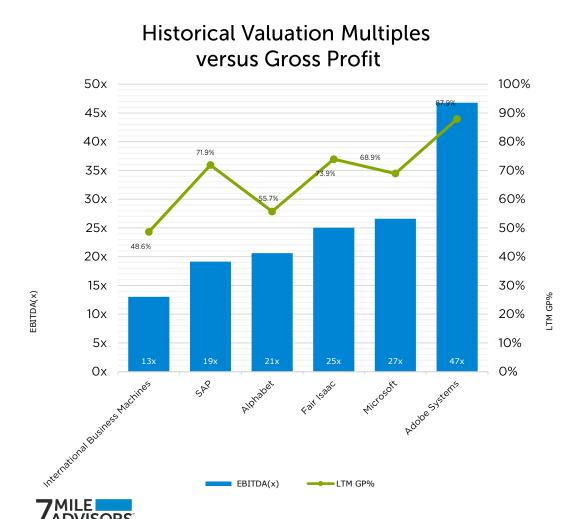


Price / LTM Earnings

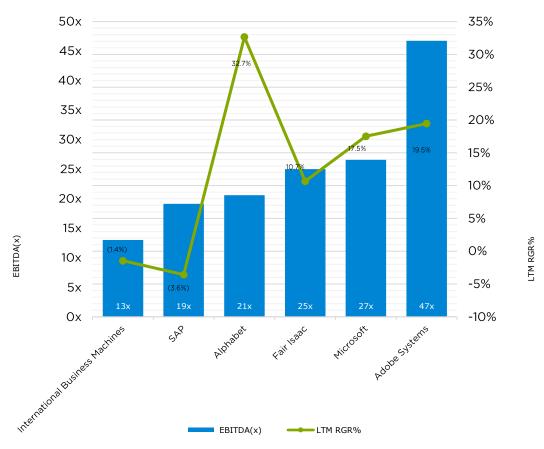




Valuation



Historical Valuation Multiples versus Revenue Growth Rate



Recent Transactions

| Date | Target | Buyer / Investor | Total Transaction Value | Target Revenue | TEV / Revenue | TEV / EBITDA |
|-----------|-------------------------------------|--------------------------------|-------------------------------|-------------------|------------------|-----------------|
| 17-Sep-21 | Motive Software | BetterUp | | - | - | - |
| 15-Sep-21 | Forge.AI | FiscalNote | - | - | - | - |
| 15-Sep-21 | Kare Knowledgeware | Dialpad | - | - | - | - |
| 19-Aug-21 | Novetta | Accenture | 1000.00 | - | 10.74 | - |
| 16-Aug-21 | Cubiq Analytics | AFRY | - | - | - | - |
| 11-Aug-21 | Gathi Analytics | Everstone Capital | - | - | - | - |
| 05-Aug-21 | Integra Data & Analytic Solutions | NowVertical Group | - | - | - | - |
| 03-Aug-21 | Elasticiti | DAS42 | - | - | - | - |
| 26-Jul-21 | Medallia | Thoma Bravo | 6400.00 | 495.90 | 11.82 | - |
| 22-Jul-21 | ExtraHop | Bain Capital | 900.00 | - | 9.87 | - |
| 20-Jul-21 | TQS Integration | Cognizant Technology Solutions | - | - | - | - |
| 22-Jul-21 | ExtraHop | Bain Capital | 900.00 | - | 9.87 | - |
| 20-Jul-21 | TQS Integration | Cognizant Technology Solutions | - | - | - | - |
| 15-Jul-21 | Integress | AllCloud | - | - | - | - |
| 12-Jul-21 | Autolytica | RTC Automotive Solutions | - | - | - | - |
| 04-Jun-21 | NuWave Solutions | GigCapital4 | 330.00 | - | - | - |
| 16-Jul-21 | Aarki | Skillz | 157.00 | - | 5.23 | - |
| 01-Jun-21 | Cazena | Cloudera | - | = | - | = |
| 01-Jun-21 | Cloudera | Clayton, Dubilier & Rice | 5300.00 | 869.26 | 5.42 | 266.12 |
| 19-Aug-21 | Novetta | Accenture | 1000.00 | - | 10.74 | - |
| 24-May-21 | Chesapeake Technology International | Bluestone Investment Partners | - | - | - | - |
| 28-Apr-21 | TimeSeries | Siemens Digital Industries | - | - | - | _ |
| 20-Apr-21 | Impact Analytics (AI) | Onethird | - | - | - | - |
| 13-Apr-21 | Openvalue (France) | Caisse des Dépôts Group | - | - | - | _ |
| 07-Apr-21 | Core Compete | Accenture | - | - | - | - |





Alteryx

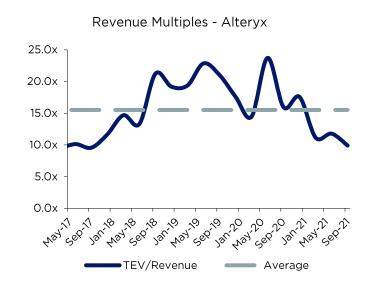
Alteryx

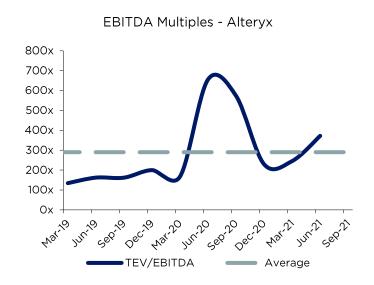
Alteryx Inc is a software company that provides self-service data analytics software.

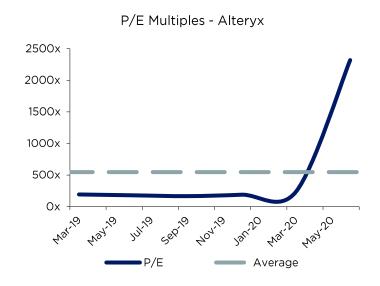
Its software platform enables organizations to dramatically improve business outcomes and the productivity of business analysts. The firm offers solutions such as advanced analytics, location intelligence, data preparation, technology integrations, and others. It serves Financial Services; Healthcare; Retail; Transportation and Logistics; Oil and Gas; Pharmaceuticals and Biotechnology and other industries. The company generates its revenue from the sale of a subscription-based software platform.



Alteryx







| Company Name | Date | Deal Synopsis |
|-----------------|-----------|--|
| Feature Labs | 03-Oct-19 | The company was acquired by Alteryx (NYS: AYX) for \$25.2 million on October 3, 2019. The purpose of acquisition to help organizations empower every data worker to fill the data science and machine learning talent gap. |
| ClearStory Data | 04-Apr-19 | The company was acquired by Alteryx (NYS: AYX) for \$20 million on April 4, 2019. The acquisition creates a natural extension to the |

Alteryx technology center, needed to support the organization's rapid growth as a leader in the data science and analytics market.



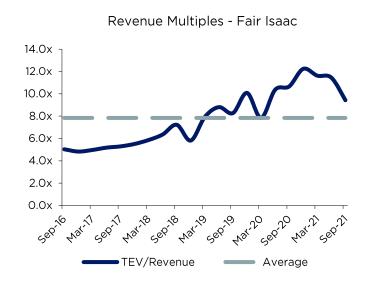
Fair Isaac

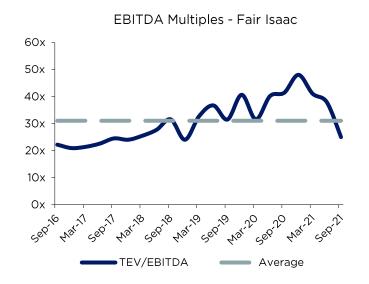
Fair Isaac Corp is a provider of business performance management solutions that allow corporations to automate and improve key decisions.

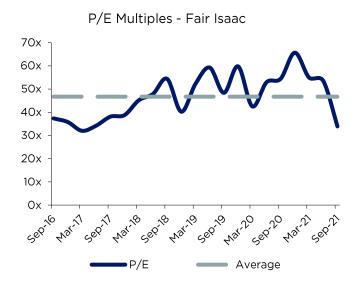
The firm operates in three segments: Applications, which includes preconfigured software for marketing, account origination, and collections; Scores, which consists of business-to-business scoring solutions, including the FICO score; and Decision management software, composed of analytic and decision management software tools. The company derives revenue from software license agreements and transaction-based fees. The majority of the firm's revenue is generated in the United States, followed by the United Kingdom, Canada, and other countries.



Fair Isaac







| Company Name | Date | Deal Synopsis |
|--------------|-----------|---|
| GoOn | 12-Dec-18 | The company was acquired by Fair Isaac (NYS: FICO) for an undisclosed amount on December 12, 2018. The acquisition will enable the acquirer to grow in areas of Brazil and Latin America. |

QuadMetrics 14-Jun-16 The company was acquired by FICO for \$5.7 million amount on June 14, 2016. In acquiring QuadMetrics, FICO becomes the exclusive licensee of QuadMetrics' intellectual property and pending patents, and gains access to a rich historical pool of development data for additional analytics research.



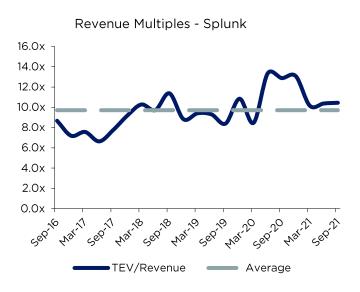
Splunk

Splunk

Splunk provides software for machine log analysis.

Its flagship solution, Splunk Enterprise, is employed across a multitude of use cases, including application management, IT operations, and security. The company has historically deployed its solutions on-premises, but the software-as-a-service delivery model is growing in popularity with Splunk Cloud. The company derives revenue from software licenses, as well as cloud subscriptions, maintenance, and support.





| Company Name | Date | Deal Synopsis |
|--|---------|--|
| Fletch (Database Software) | 3/23/20 | The company raised an undisclosed amount of venture funding from GV, Splunk and Real Ventures on July 1, 2021. DCVC and August Capital also participated in the round. |
| TruSTAR (Network Management Software) | 1/6/20 | The company reached a definitive agreement to be acquired by Splunk (NAS: SPLK) for an undisclosed amount on May 18, 2021. With this acquisition, Splunk further expands its existing security capabilities, giving customers the ability to access all their data to cut through complexity, drive highly effective detection and respond to threats faster and in an autonomous fashion. |



SAF

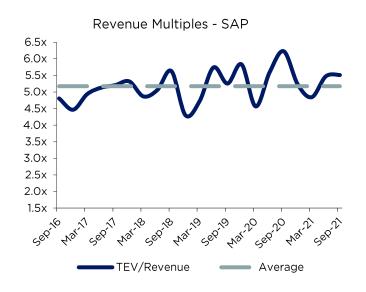
SAP

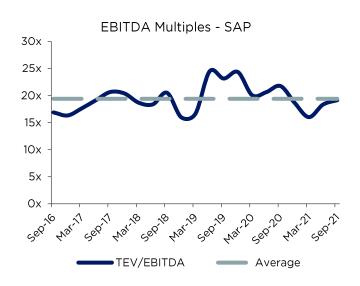
Founded in 1972 by former IBM employees, SAP provides database technology and enterprise resource planning software to enterprises around the world.

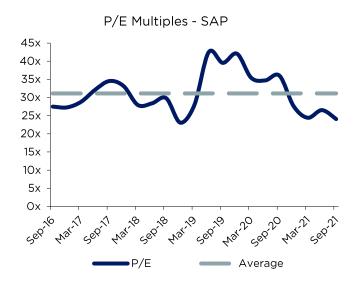
Across more than 180 countries, the company serves 440,000 customers, approximately 80% of which are small to medium-size enterprises.



SAP







| Company Name | Date | Deal Synopsis |
|--------------|------|---------------|
| 1 3 | | |

SwoopTalent

16-Aug-21

The company was acquired by SAP (NYSE: SAP) for an undisclosed amount on August 16, 2021. The acquisition of SwoopTalent will accelerate SAP's HXM vision with a powerful trained artificial intelligence (AI) model that will allow its customers to access reliable data to transform the employee experience and empower a future-ready workforce.

ScaleMP

04-Jun-21

The company was acquired by SAP (ETR: SAP) for an undisclosed amount on June 4, 2021.



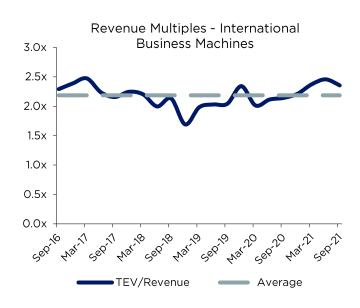
International Business Machines

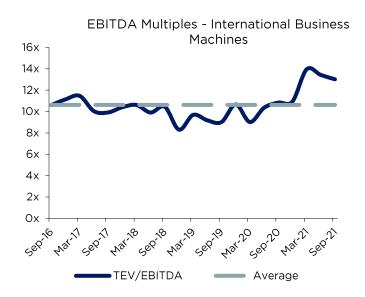
IBM looks to be a part of every aspect of an enterprise's IT needs.

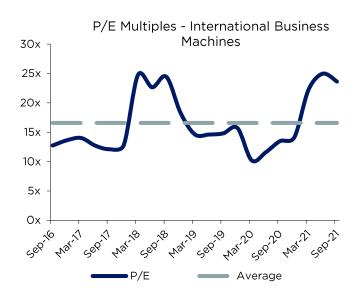
The company primarily sells infrastructure services (37% of revenue), software (29% of revenue), IT services (23% of revenue) and hardware (8% of revenues). IBM operates in 175 countries and employs approximately 350,000 people. The company has a robust roster of 80,000 business partners to service 5,200 clients—which includes 95% of all Fortune 500. While IBM is a B2B company, IBM's outward impact is substantial. For example, IBM manages 90% of all credit card transactions globally and is responsible for 50% of all wireless connections in the world.



International Business Machines







| Company Name | Date | Deal Synopsis |
|--------------|------|---------------|
| | | |

Bluetab Solutions 15-Jul-21

The company reached a definitive agreement to be acquired by International Business Machines (NYS: IBM) for USD 75 million on July 15, 2021. The acquisition will help IBM with fuel migration to the cloud and help their clients to realize even more value from their mission-critical data.

Waeg 01-Jul-21

The company was acquired by International Business Machines (NYS: IBM) for an undisclosed amount on July 1, 2021. The acquisition strengthens global International Business Machines' Salesforce talent with consulting expertise and multicloud capabilities across Europe.



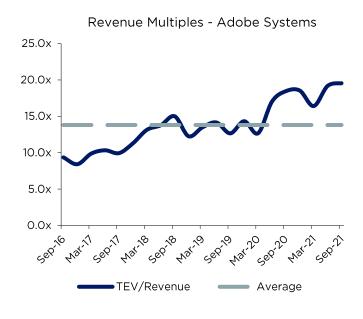
Adobe Systems

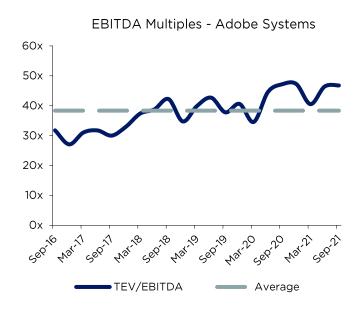
Adobe provides content creation, document management, and digital marketing and advertising software and services to creative professionals and marketers for creating, managing, delivering, measuring, optimizing and engaging with compelling content multiple operating systems, devices and media.

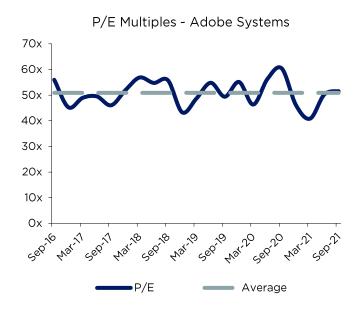
The company operates with three segments: digital media content creation, digital experience for marketing solutions, and publishing for legacy products (less than 5% of revenue).



Adobe Systems







| Company N | Name |
|-----------|------|
|-----------|------|

Date

Deal Synopsis

Tiled

08-Sep-21

The company raised \$13.70 million through a combination of Series A 1, Series A 2 and Series A 3 venture funding in a deal led by Signal Peak Ventures on September 8, 2021, putting the company's pre-money valuation at \$35 million. Seismic (Business/Productivity Software), Adobe Systems, University Growth Fund, and BYU Cougar Capital also participated in the round.

Frame.io

19-Aug-21

The company reached a definitive agreement to be acquired by Adobe Systems (NAS: ADBE) for \$1.275 billion on August 19, 2021. It plans to close the round by the fourth quarter of 2021.



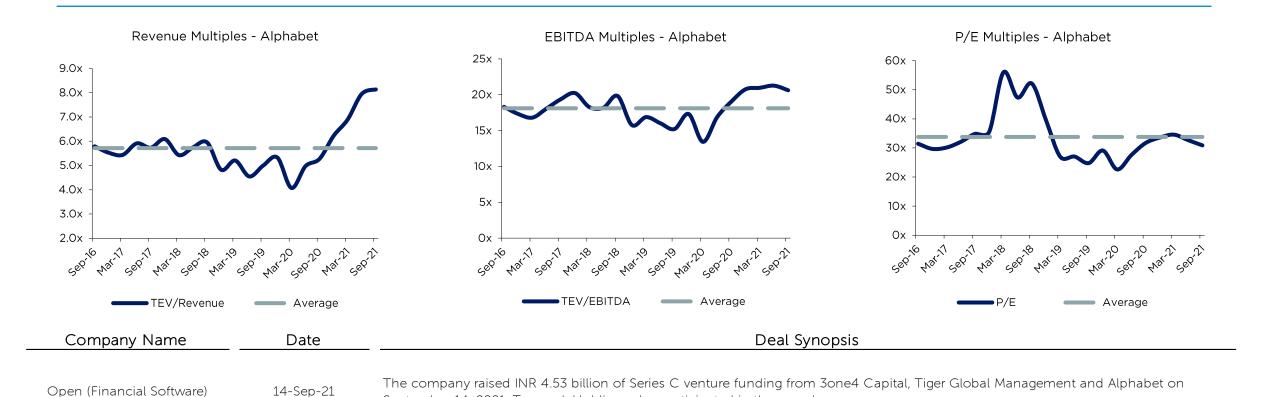
Alphabet

Alphabet is a holding company, with Google, the Internet media giant, as a wholly owned subsidiary.

Google generates 99% of Alphabet revenue, of which more than 85% is from online ads. Google's other revenue is from sales of apps and content on Google Play and YouTube, as well as cloud service fees and other licensing revenue. Sales of hardware such as Chromebooks, the Pixel smartphone, and smart homes products, which include Nest and Google Home, also contribute to other revenue. Alphabet's moonshot investments are in its other bets segment, where it bets on technology to enhance health (Verily), faster Internet access to homes (Google Fiber), self-driving cars (Waymo), and more. Alphabet's operating margin has been 25%-30%, with Google at 30% and other bets operating at a loss.



Alphabet



September 14, 2021. Temasek Holdings also participated in the round.

Pring

12-Jul-21

The company reached a definitive agreement to be acquired by Alphabet (NAS: GOOGL) for JPY 25 billion on July 12, 2021. The acquisition will enable the acquirer to enter into the Japanese payments market.



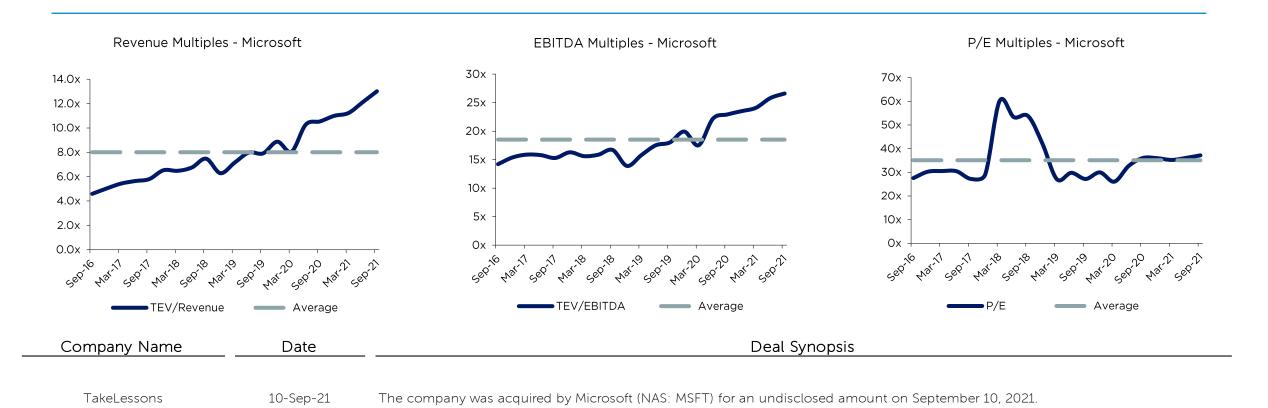
Microsoft

Microsoft develops and licenses consumer and enterprise software.

It is known for its Windows operating systems and Office productivity suite. The company is organized into three equally sized broad segments: productivity and business processes (legacy Microsoft Office, cloud-based Office 365, Exchange, SharePoint, Skype, LinkedIn, Dynamics), intelligence cloud (infrastructure- and platform-as-a-service offerings Azure, Windows Server OS, SQL Server), and more personal computing (Windows Client, Xbox, Bing search, display advertising, and Surface laptops, tablets, and desktops).



Microsoft



The company was acquired by Microsoft (NAS: MSFT) for an undisclosed amount on September 7, 2021.



Clipchamp

07-Sep-21

Contact Info

7MA provides Investment Banking & Advisory Services to the Business Services and Technology Industries globally. We advise on M&A and private capital transactions and provide market assessments and benchmarking.

As a close-knit team with a long history together and a laser focus on our target markets, we help our clients sell their companies, raise capital, grow through acquisitions, and evaluate new markets. Securities offered through 7M Securities LLC.



| Leroy Davis, Partner | 704.899.5962 | leroy@7mileadvisors.com |
|--|--------------------|-------------------------------------|
| Tripp Davis, Partner | 704.899.5762 | tripp@7mileadvisors.com |
| Andy Johnston, Partner | 704.899.5961 | andy@7mileadvisors.com |
| Simon Baitler, Executive Managing Director | 310.829.1635 | simon.baitler@7mileadvisors.com |
| John Cooper, Managing Director | 704.973.3996 | john@7mileadvisors.com |
| Mark Landry, Managing Director | 561.972.0609 | mark@7mileadvisors.com |
| Horacio Yenaropulos, Managing Director | (+) 54.261.4617300 | horacio@7mileadvisors.com |
| Tim Frye, Senior Director | 704.973.3994 | tim@7mileadvisors.com |
| Kristina Sergueeva, Director | 704.899.5149 | kristina@7mileadvisors.com |
| Ben Garber, Vice President | 412.626.7898 | ben.garber@7mileadvisors.com |
| Garth Martin, Vice President | 704.973.3997 | garth.martin@7mileadvisors.com |
| Nicholas Prendergast, Vice President | 704.973.3995 | nicholas@7mileadvisors.com |
| Sydney Scadden, Vice President | 704.973.3998 | sydney@7mileadvisors.com |
| Ariail Barker, Director, Sales & Marketing | 704.981.2908 | ariail@7mileadvisors.com |
| Ben Bruggeworth, VP, Business Development | 704.365.8859 | ben.bruggeworth@7mileadvisors.com |
| Steve Sypek, VP, Business Development | 704.414.8736 | Steve.sypek@7mileadvisors.com |
| Emily Halstenberg, Marketing & Sales Manager | 704.409.9912 | emily@7mileadvisors.com |
| Alexis Papa, Marketing & Sales Coordinator | 704.414.8732 | lexi.papa@7mileadvisors.com |
| Nic Anderko, Analyst, Business Development | 704.398.3991 | nic.anderko@7mileadvisors.com |
| Steve Buffington, Senior Associate | 704.960.1828 | steve@7mileadvisors.com |
| Ilia Ulianchuk, Senior Associate | 704.414.8743 | ilia@7mileadvisors.com |
| Nic Anderle, Analyst | 704.826.7492 | nic.anderle@7mileadvisors.com |
| Adam Alderfer, Analyst | 704.644.1917 | adam@7mileadvisors.com |
| Lucas Cerbelli, Analyst | 704.336.0118 | lucas@7mileadvisors.com |
| Tanner Lange, Analyst | 704.672.0611 | tanner.lange@7mileadvisors/com |
| Trent McCauley, Analyst | 704.644.1916 | trent.mccauley@7mileadvisors.com |
| Kevin Postigo, Analyst | 704.912.4903 | Kevin.postigo@7mileadvisors.com |
| Robin Siegel, Analyst | 704.285.8173 | robin@7mileadvisors.com |
| Conor Smith, Analyst | 704.855.2134 | conor.smith@7mileadvisors.com |
| Sawyer Willingham, Analyst | 704.285.8171 | sawyer.willingham@7mileadvisors.com |